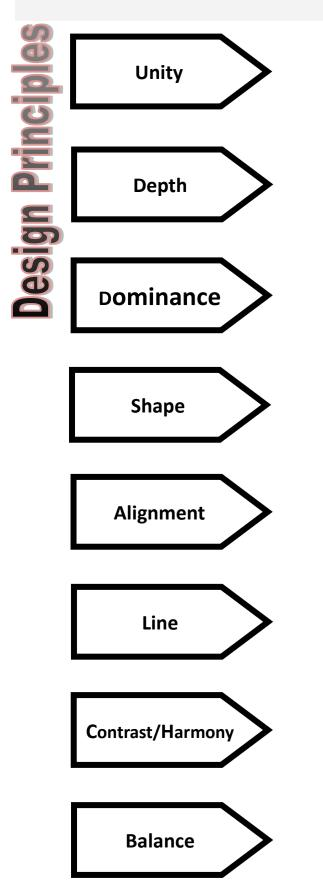
Task 1.

Link the Design principle to its definition using coloured pencils.

Bonus: Make the boxes stand out using illustration techniques which demonstrate the design principle.



This occurs when one item stands out more than others on a layout due to DTP effects an edits.

This occurs when different features or design elements on a page are connected together through intelligent use of DTP edits and repetition/consistency.

This helps create harmony or contrast in support of the product and connect with the target audience. Documents and graphic layouts are predominantly rectangular.

This gives the illusion of distance or **proximity** in making 2D look 3D and is create by the intelligent use of DTP edits.

This occurs when something is different especially opposite. This can refer to shape, colour or concept and when correctly done is invisible but poorly is obvious.

This occurs when symmetry is achieved or asymmetry achieved. It is used to create impact or to make a document more eye-catching. Uses the rule of thirds.

This improves a layouts structure. It makes a page feel organised and easy to follow. It contributes to neatness an sharpness.

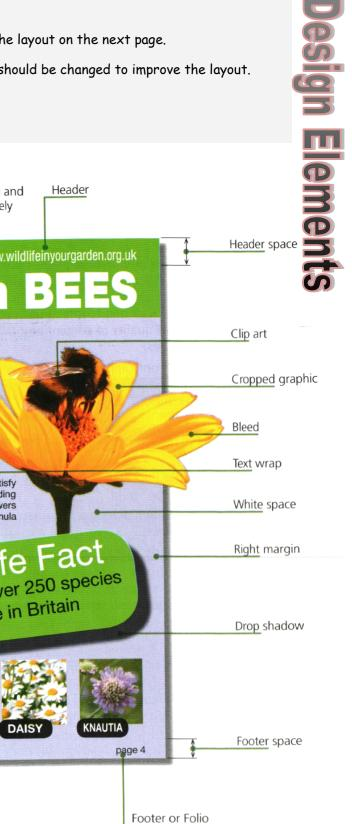
This is used to separate parts of a layout, connect parts of a layout or create emphasis to a feature.

Task 2.


Using the guide below identify each Design Element on the layout on the next page. Bonus; Select one identified element and justify why it should be changed to improve the layout.

	Alignment – the title, sub-head a column are all lined up accurately
	www.v
Heading, headline or title	Focus on
Sub-heading	The humble Bumble
Drop capital	ot many of us are aware just how crucial Bees are to our lives.
Body text	There are over 250 specices of bee in Britain, and it is quite possible that 20 or more visits your garden. Of
Gutter	these, there is just the one honey bee, and 22 bumblebees.
	Well, there are mining bees, mason bees, leaf- cutter bees and wool
Left margin	carder bees. Some are rather small and hairless, but many are there are over
Column	but many are stripy of furry and rather similar to honey bees.
	They all need nectar and pollen, but often require different flowers to the deep cups favoured by many bumblebees.
	A 1 1 1 1 1 1 1 1 1 1 1 1 1 1 1 1 1 1 1
	Column width Caption





Design Elements



what are the sustainal	bility issues surrounding the future	e of Desktop-Publishing in soc	iety?
Task 3 Discover the	DTP tools and edits!!!		
Using two different co	oloured pencils highlight only the tify the DTP tools/edits by not a		Elements you see in ul.
<u>Bonus;</u> Annotate the layout.	ayout opposite describing what D	TP tools/edits have been app	Elements you see in ul. lied to construct the
	Handles	Text wrap Handles	
Bleed	Alignment	Colour	Margins
Caption	Clip-art	Clip-art	
Body Text	Balance	Master page	Harmony
	Headline/Title	Drop Capital	Margins Harmony
Columns	_	Contrast	Grid/ grid snap
	Dominance	Unity	
		Font Style	
Transpa	arency Point Size	Footer	
Rotate		White Space	
Shap	e		
Flow Text	Repetition	Cropping	Font type
Colour Fill	Gutter	Drop Shadow	Line
	Mirror/Reflect	Reverse	Sub-Heading